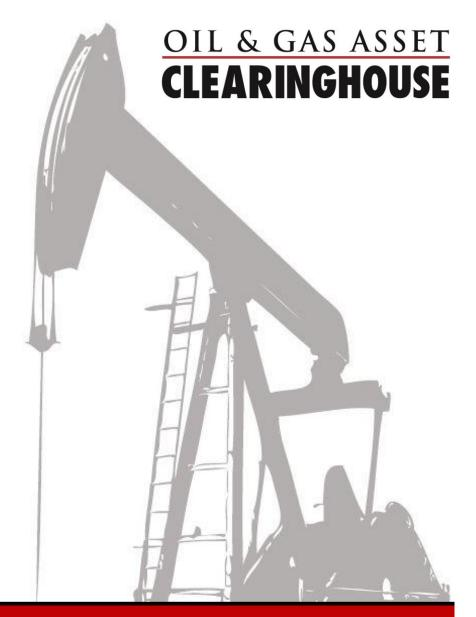


Raven Resources, LLC

**Royalty Interest Package** 

Multi-well AL, AR, LA, MS, OK



# **Executive Summary**

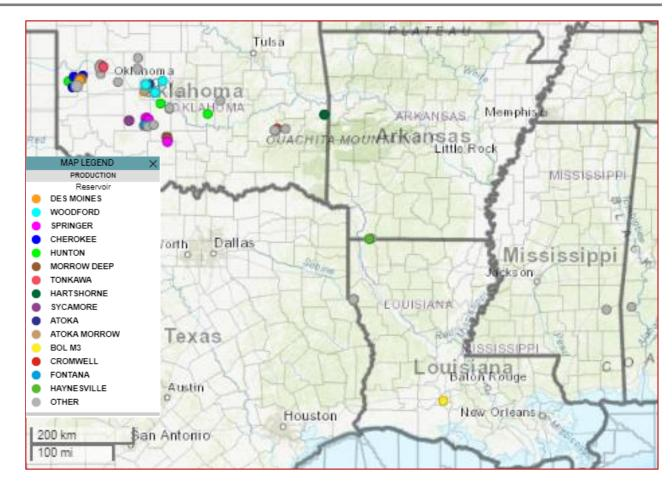
The Oil and Gas Asset Clearinghouse, LLC is partnering with Raven Resources to market a ORRI package that includes 80 wells located in Arkansas, Oklahoma, Louisiana, Mississippi, & Alabama.

### Summary

- ORRI in 80 producing wells in various reservoirs
- 33,463 / 74 bopm of oil production\* (gross / net)
- 434 / 1.9 MMcf/m of gas production\* (gross / net)
- Production from Woodford, Mississippian, Des Moines, Springer, etc. reservoirs
- Operators include: Conoco, Devon, Mack Energy, Zarvona Energy, Ensight IV, Encana, etc.
- \$6,300/mo avg. net cash flow of royalty interest prod.
- \$12,000/mo avg. net cash flow taking into account recent new production (new production is being brought on continuously)

Producing wells	80
ORRI	Up to 12.5%
Avg. Net Monthly Production*	390 boepm
Avg. Net Cash Flow	\$6,300/mo

#### **Asset Location**



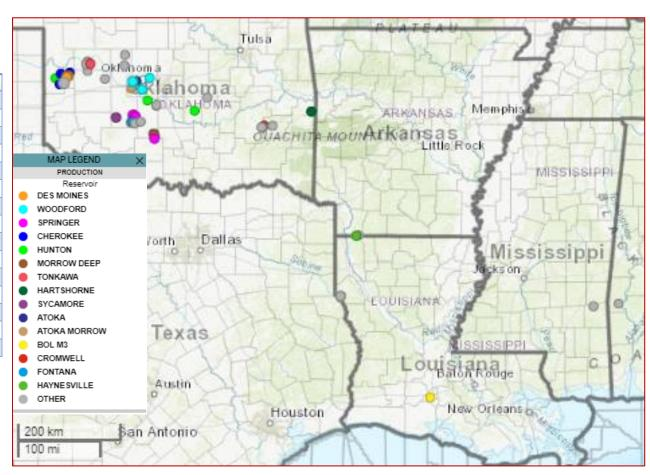
# **Raven Resources**

### **ORRI** Asset Divesture

Raven Resources is divesting royalty interest in 82 wells

### Top 15 wells by last 6 months Net Cash Flow

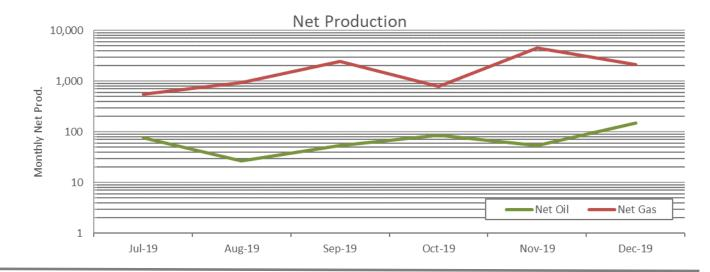
API Number	Well Name	Reservoir	L6M CF →	Prod. Months
35017248360000	Vogt 1H-9X	WOODFORD	6,308	1
35039225420000	Morgandy 1H-25-36	MISSISSIPPIAN, WOODFORD	5,352	2
1023201070000	McIlwain 11-9	SMACKOVER	4,062	6
35017250320000	Cannonball 1208 24-2MH	MISSISSIPPIAN	3,842	4
35017250150000	Cannonball 1208 24-1WH	WOODFORD	2,400	4
35015204660000	Thelma Davison #2	SYCAMORE	2,114	6
17031003830000	Hollingsworth T L Unit #1D	PETTIT ZONE	1,892	5
35015360070000	Southeast Cement Unit	PERMIAN	1,213	6
35015366250000	Thelma Davison #1	SYCAMORE	964	6
35017245940000	Walking Woman 5-13N-9W 2H	WOODFORD	705	3
35015353850000	Stanolind	FONTANA	627	1
35015222640000	West Cement Medrano Unit	MEDRANO	577	3
35017245900000	Walking Woman 5-13N-9W 1H	WOODFORD	575	3
35051203960000	Marathon	HOXBAR (2990	498	6
35129220330000	Cobb 1-21	CHEROKEE	463	3



# **PDP & Cash Flow Summary**

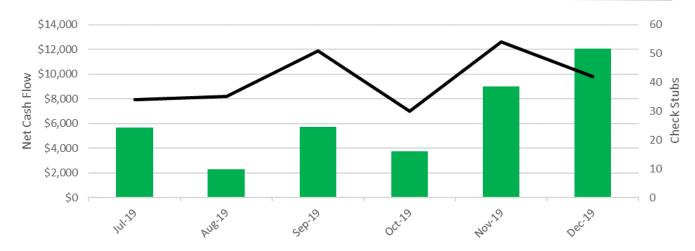
## **Monthly Production**

- Average of 46 producing properties\*
- 33,463 / 74 bopm of oil production\* (gross / net)
- 434 / 1.9 MMcf/m of gas production\* (gross / net)
- Increasing net production due to drilling activity on divesting property
- Production from 37 different reservoirs with top production from Woodford & Mississippian



## Monthly Cash Flow

- \$6,300 average net cash flow for last 6 months
- Increasing cash flow as wells get drilled on acreage
- \$12,000 net cash flow for most recent month (December)



Sale Process		January						February							
		M	Т	W	Th	F	Sa	Su	М	Т	W	Th	F	Sa	
• Electronic Data Room Available January 27, 2020				1	2	3	4							1	EDR Ope
Bids Due February 13, 2020	5	6	7	8	9	10	11	2	3	4	5	6	7	8	Bids Due
Bid instructions available in EDR	12	13	14	15	16	17	18	9	10	11	12	13	14	15	
	19	20	21	22	23	24	25	16	17	18	19	20	21	22	
	26	27	28	29	30	31		23	24	25	26	27	28	29	

#### For additional questions or information, please contact our team:

Matt DaPra

Business Development mdapra@ogclearinghouse.com (713) 277-7923

Tyler Post

Engineer tpost@ogclearinghouse.com (903) 520 - 2278 **Matt Stowers** 

Transaction Manager matt@ogclearinghouse.com (832) 601-7657

### Oil & Gas Asset Clearinghouse

Phone: (281) 873-4600 Email: sales@ogclearinghouse.com

The Raven Resources ("Company") is selling certain leasehold assets in AL, AR, LA, MS, OK, and TX. Oil & Gas Asset Clearinghouse, LLC ("Clearinghouse") is the exclusive technical, marketing, and transaction advisor for this sale. The Company and Clearinghouse make no representations or warranties, either express or implied, as to the accuracy or completeness of this information or its suitability for any purpose. The sales process contemplated herein is not exclusive. The Company and Clearinghouse reserve the right to withdraw all or any portion of the assets or change all or any terms of this sales process at any time without notice to any potential purchaser.

